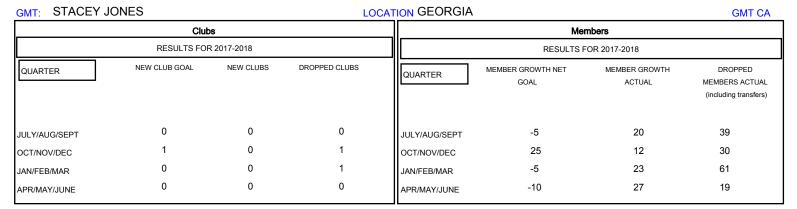
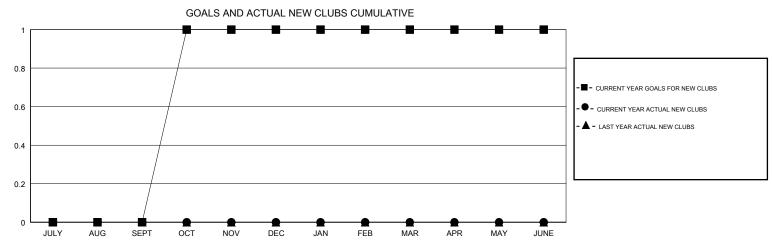


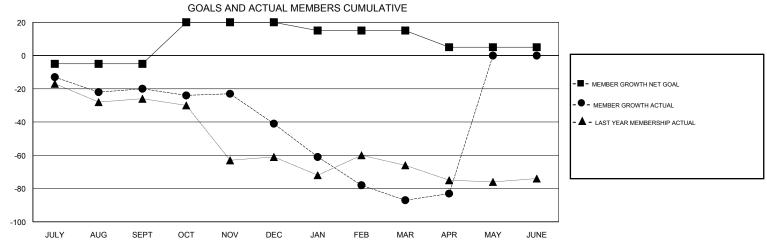
MONTHLY MEMBERSHIP PROGRESS REPORT

District 18 N

Results as of: 04/30/2018







DROPPED CLUBS: 2 DROPPED MEMBERS		27 CLUBS OF 61 ADDED 1 OR MORE NEW MEMBERS	GENDER DISTRIBUTION MALE 882 (70.17%) FEMALE 375 (29.83%) Women Percentage Fiscal Year Goal: 31%	
DECEASED	15	CLICK HERE FOR CUMULATIVE MEMBERSHIP DATA	TOTAL FAMILY UNIT MEMBERS	221
CLUB CANCELLED OTHER	6 128		FAMILY MEMBERS PAYING HALF	114
TOTAL	149			